

12/15/2009 - 01/03/2010

This report presents for each application a summary report for the period from 12/15/2009 00:00:00 to 01/03/2010 00:00:00. This report includes, for each application a descriptive summary, a performance report, an availability report, an error type report and a response time report.

application	(% up	time on error	page
ecommerce-3 Suisses	100%	0 s	2
ecommerce-Azur	99.99%	3m	4
ecommerce-Bivolino	100%	0 s	6
ecommerce-Bongo	99.661%	1h 37m 40s	8
ecommerce-ConsoleShop	100%	0 s	10
ecommerce-Delhaize Wine World	100%	0 s	12
ecommerce-Ebay	100%	0 s	14
ecommerce-Fnac	99.955%	13m	16
ecommerce-Free Recod Shop	100%	0 s	18
ecommerce-Gift.be	100%	0 s	20
ecommerce-hcw	99.864%	39m 7s	22
ecommerce-la redoute	100%	0 s	24
ecommerce-Mac Line	100%	0 s	26
ecommerce-Mediadis	99.969%	9m	28
ecommerce-Neckermann	100%	0 s	30
ecommerce-NetPrint	99.812%	54m	32
ecommerce-PhotoHall	99.033%	4h 38m 37s	34
ecommerce-Proxis	99.983%	5m	36
ecommerce-Sherpa	99.993%	2m	38
ecommerce-unigro	99.965%	10m	40
ecommerce-Unikadoo	100%	0 s	42
ecommerce-Vandenborre	0%	20d	44
ecommerce-Weekend Desk	100%	0 s	46



1. ecommerce-3 Suisses

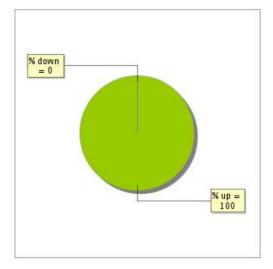
1.1 Descriptive summary

protocol	НТТР
URL or host	http://www.3suisses.be
frequency	1 min.
active	yes

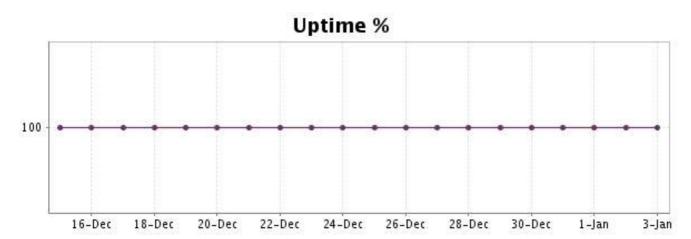
This information comes from the application parameters you defined in the I.V. manager, you can always modify it (login > applications > edit)

1.2 Performance report

% up	100%
% down	0%
time on error	0 second
time on success	20 days
average response time	0.208 second
lowest response time	0.008 second
highest response time	40.533 seconds
number of checks	28789
number of successes	28789
number of errors	0

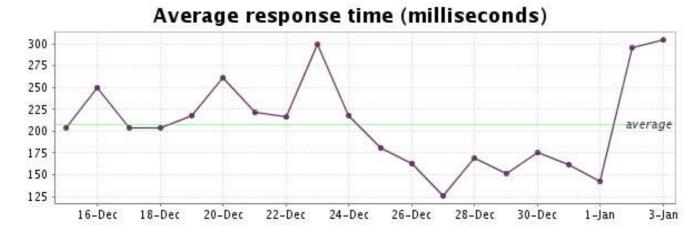


1.3 Availability report



There were no errors during the period. This type of graph is therefore not available.

1.5 Response time report





2. ecommerce-Azur

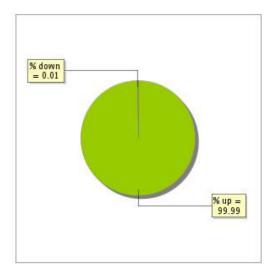
2.1 Descriptive summary

protocol	НТТР
URL or host	http://www.azur.be
frequency	1 min.
active	yes

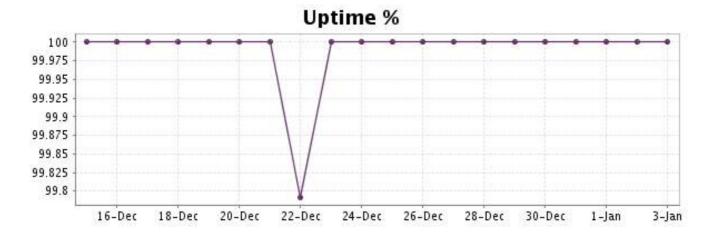
This information comes from the application parameters you defined in the I.V. manager, you can always modify it (login > applications > edit)

2.2 Performance report

% up	99.99%
% down	0.01%
time on error	3 minutes
time on success	19 days 23 hours 57 minutes
average response time	0.909 second
lowest response time	0.612 second
highest response time	13.118 seconds
number of checks	28786
number of successes	28783
number of errors	3

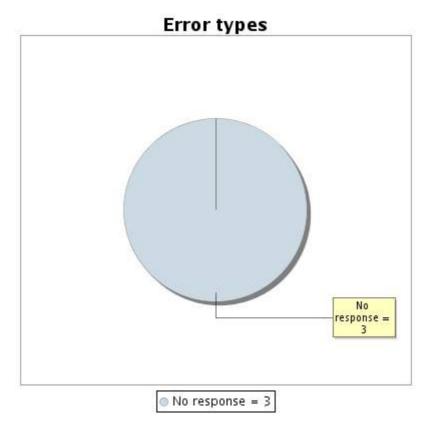


2.3 Availability report

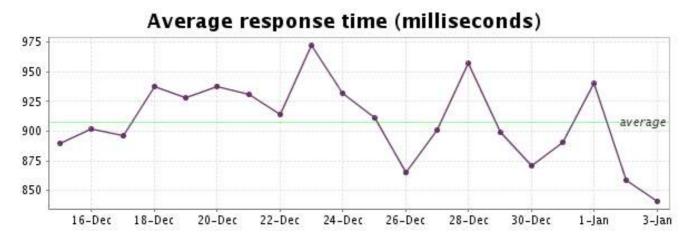


This graph summarizes the error repartition found during the period.

For all error type, a description can be found in the I.V. manager at the following url: http://www.internetVista.com/errors-types.htm



2.5 Response time report





3. ecommerce-Bivolino

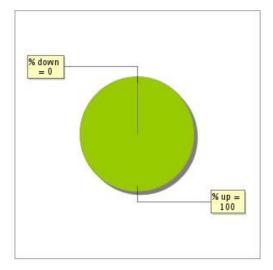
3.1 Descriptive summary

protocol	НТТР
URL or host	http://www.bivolino.com
frequency	1 min.
active	yes

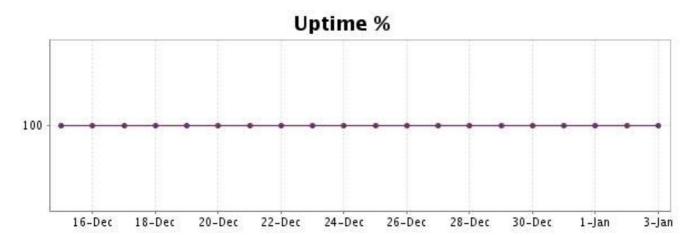
This information comes from the application parameters you defined in the I.V. manager, you can always modify it (login > applications > edit)

3.2 Performance report

% up	100%
% down	0%
time on error	0 second
time on success	20 days
average response time	0.167 second
lowest response time	0.008 second
highest response time	13.101 seconds
number of checks	28794
number of successes	28794
number of errors	0

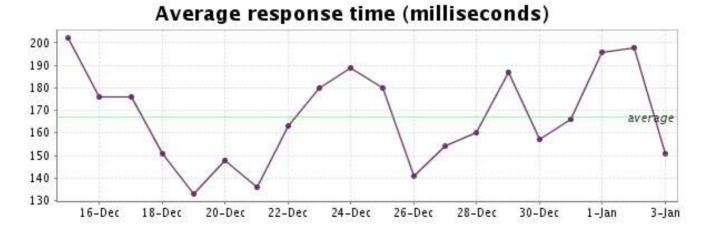


3.3 Availability report



There were no errors during the period. This type of graph is therefore not available.

3.5 Response time report





4. ecommerce-Bongo

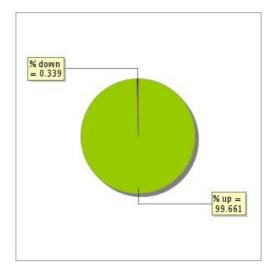
4.1 Descriptive summary

protocol	НТТР
URL or host	http://www.bongo.be
frequency	1 min.
active	VAS

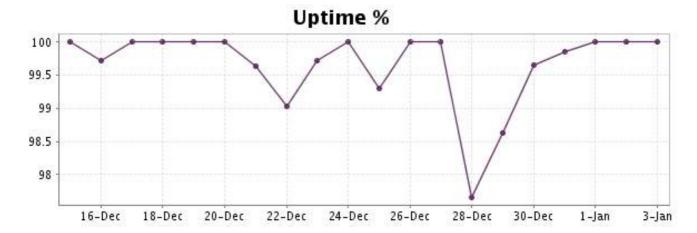
This information comes from the application parameters you defined in the I.V. manager, you can always modify it (login > applications > edit)

4.2 Performance report

% up	99.661%
% down	0.339%
time on error	1 hour 37 minutes 40 seconds
time on success	19 days 22 hours 22 minutes 20 seconds
average response time	0.562 second
lowest response time	0.116 second
highest response time	42.180 seconds
number of checks	28774
number of successes	28677
number of errors	97

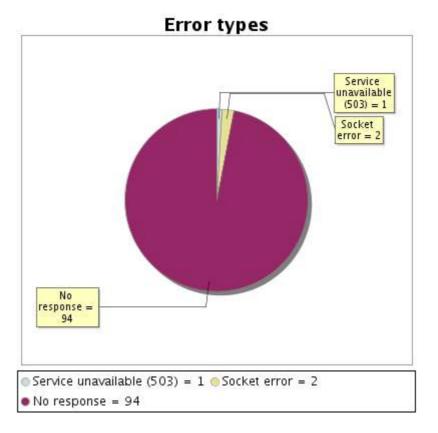


4.3 Availability report

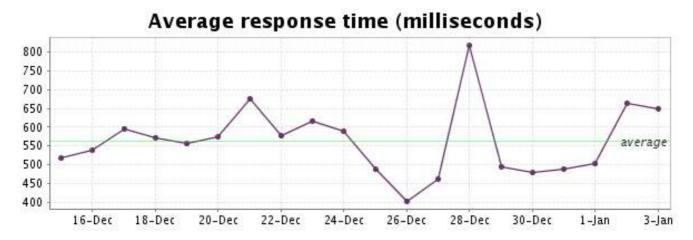


This graph summarizes the error repartition found during the period.

For all error type, a description can be found in the I.V. manager at the following url: http://www.internetVista.com/errors-types.htm



4.5 Response time report





5. ecommerce-ConsoleShop


5.1 Descriptive summary

protocol	НТТР
URL or host	http://www.consoleshop.be
frequency	1 min.
active	yes

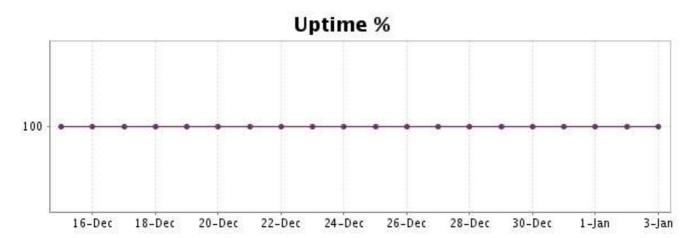
This information comes from the application parameters you defined in the I.V. manager, you can always modify it (login > applications > edit)

5.2 Performance report

% up	100%
% down	0%
time on error	0 second
time on success	20 days
average response time	0.639 second
lowest response time	0.238 second
highest response time	27.273 seconds
number of checks	28775
number of successes	28775
number of errors	0

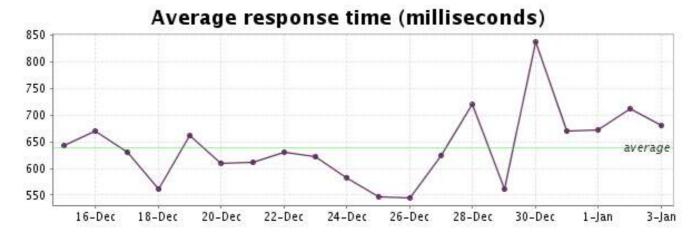


5.3 Availability report



There were no errors during the period. This type of graph is therefore not available.

5.5 Response time report





6. ecommerce-Delhaize Wine World


6.1 Descriptive summary

protocol	НТТР
URL or host	http://www.delhaizewineworld.com/
frequency	1 min.
active	yes

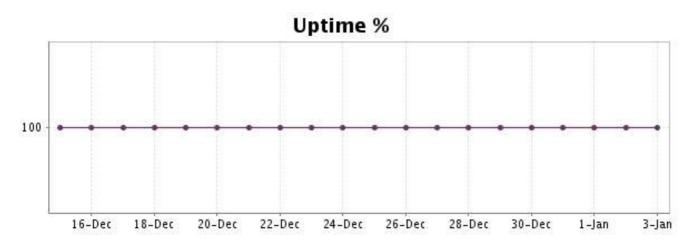
This information comes from the application parameters you defined in the I.V. manager, you can always modify it (login > applications > edit)

6.2 Performance report

% up	100%
% down	0%
time on error	0 second
time on success	20 days
average response time	0.204 second
lowest response time	0.011 second
highest response time	11.130 seconds
number of checks	25464
number of successes	25464
number of errors	0

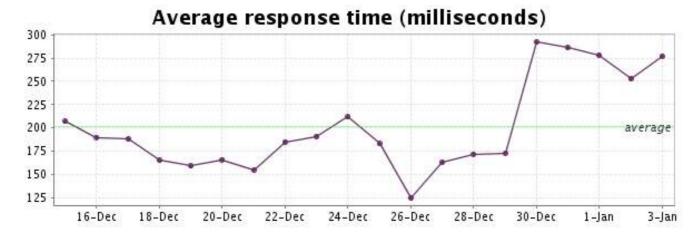


6.3 Availability report



There were no errors during the period. This type of graph is therefore not available.

6.5 Response time report





7. ecommerce-Ebay


7.1 Descriptive summary

protocol	НТТР
URL or host	http://www.ebay.be
frequency	1 min.
active	yes

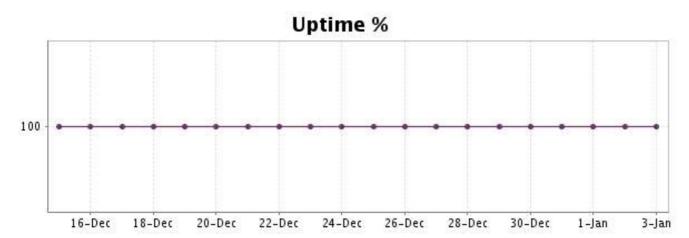
This information comes from the application parameters you defined in the I.V. manager, you can always modify it (login > applications > edit)

7.2 Performance report

% up	100%
% down	0%
time on error	0 second
time on success	20 days
average response time	0.671 second
lowest response time	0.127 second
highest response time	22.357 seconds
number of checks	28796
number of successes	28796
number of errors	0

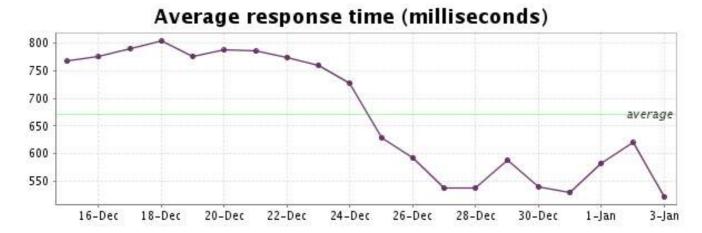


7.3 Availability report



There were no errors during the period. This type of graph is therefore not available.

7.5 Response time report





8. ecommerce-Fnac

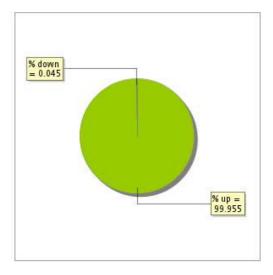
8.1 Descriptive summary

protocol	НТТР
URL or host	http://www.fnac.be
frequency	1 min.
active	yes

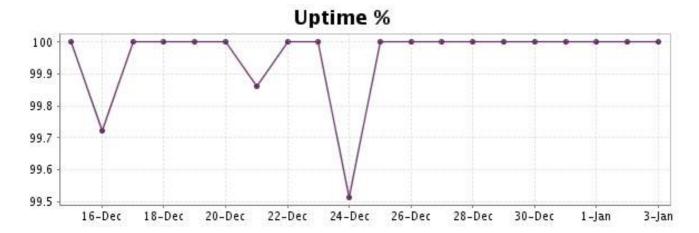
This information comes from the application parameters you defined in the I.V. manager, you can always modify it (login > applications > edit)

8.2 Performance report

% up	99.955%
% down	0.045%
time on error	13 minutes
time on success	19 days 23 hours 47 minutes
average response time	0.335 second
lowest response time	0.105 second
highest response time	7.261 seconds
number of checks	28748
number of successes	28736
number of errors	12

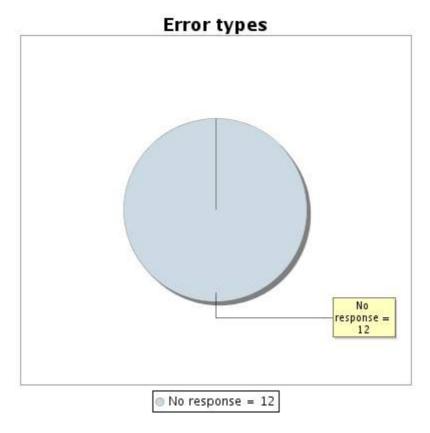


8.3 Availability report

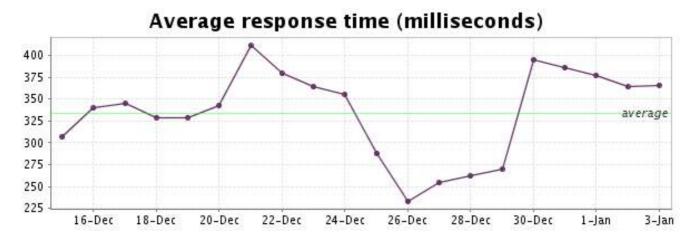


This graph summarizes the error repartition found during the period.

For all error type, a description can be found in the I.V. manager at the following url: http://www.internetVista.com/errors-types.htm



8.5 Response time report





9. ecommerce-Free Recod Shop


9.1 Descriptive summary

protocol	НТТР
URL or host	http://www.freerecordshop.be
frequency	1 min.
active	yes


This information comes from the application parameters you defined in the I.V. manager, you can always modify it (login > applications > edit)

9.2 Performance report

% up	100%
% down	0%
time on error	0 second
time on success	20 days
average response time	0.236 second
lowest response time	0.022 second
highest response time	15.074 seconds
number of checks	28781
number of successes	28781
number of errors	0

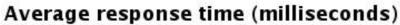


9.3 Availability report



There were no errors during the period. This type of graph is therefore not available.

9.5 Response time report







10. ecommerce-Gift.be


10.1 Descriptive summary

protocol	НТТР
URL or host	http://www.gift.be
frequency	1 min.
active	yes


This information comes from the application parameters you defined in the I.V. manager, you can always modify it (login > applications > edit)

10.2 Performance report

% up	100%
% down	0%
time on error	0 second
time on success	20 days
average response time	0.347 second
lowest response time	0.024 second
highest response time	18.215 seconds
number of checks	28784
number of successes	28784
number of errors	0

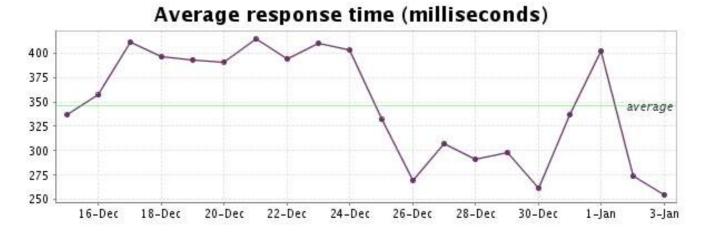


10.3 Availability report



There were no errors during the period. This type of graph is therefore not available.

10.5 Response time report





11. ecommerce-hcw

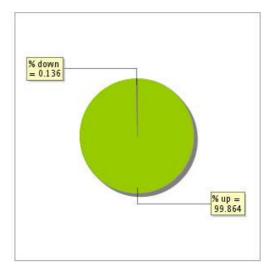
11.1 Descriptive summary

protocol	НТТР
URL or host	http://www.hcw.be
frequency	1 min.
active	yes

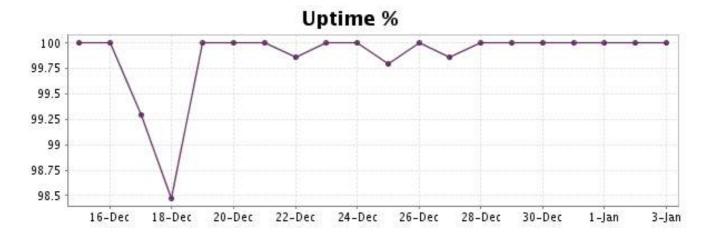
This information comes from the application parameters you defined in the I.V. manager, you can always modify it (login > applications > edit)

11.2 Performance report

99.864%
0.136%
39 minutes 7 seconds
19 days 23 hours 20 minutes 53 seconds
0.401 second
0.044 second
39.966 seconds
28745
28707
38

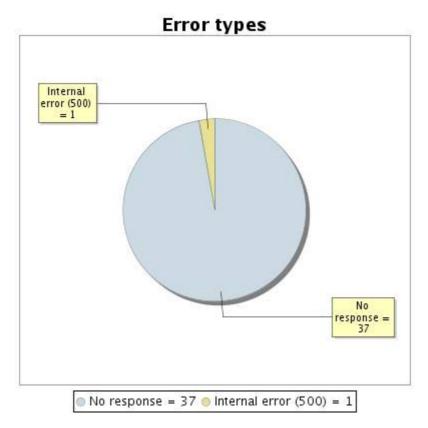


11.3 Availability report

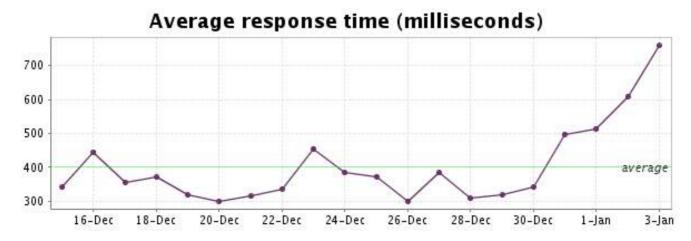


This graph summarizes the error repartition found during the period.

For all error type, a description can be found in the I.V. manager at the following url: http://www.internetVista.com/errors-types.htm



11.5 Response time report





12. ecommerce-la redoute


12.1 Descriptive summary

protocol	НТТР
URL or host	http://www.laredoute.be
frequency	1 min.
active	vos


This information comes from the application parameters you defined in the I.V. manager, you can always modify it (login > applications > edit)

12.2 Performance report

% up	100%
% down	0%
time on error	0 second
time on success	20 days
average response time	0.227 second
lowest response time	0.006 second
highest response time	19.225 seconds
number of checks	28790
number of successes	28790
number of errors	0

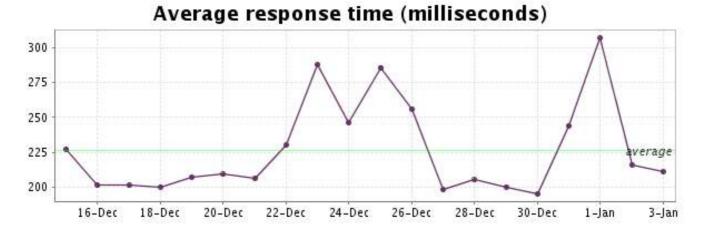


12.3 Availability report



There were no errors during the period. This type of graph is therefore not available.

12.5 Response time report





13. ecommerce-Mac Line


13.1 Descriptive summary

protocol	НТТР
URL or host	http://www.macline.be
frequency	1 min.
active	yes


This information comes from the application parameters you defined in the I.V. manager, you can always modify it (login > applications > edit)

13.2 Performance report

% up	100%
% down	0%
time on error	0 second
time on success	20 days
average response time	0.621 second
lowest response time	0.293 second
highest response time	7.649 seconds
number of checks	28800
number of successes	28800
number of errors	0

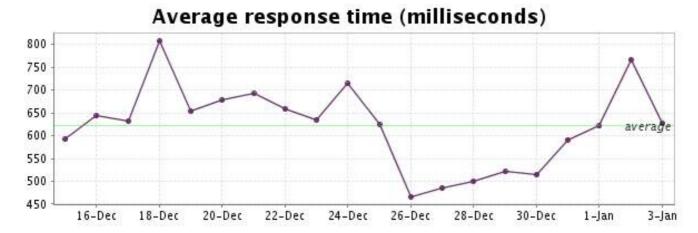


13.3 Availability report



There were no errors during the period. This type of graph is therefore not available.

13.5 Response time report





14. ecommerce-Mediadis

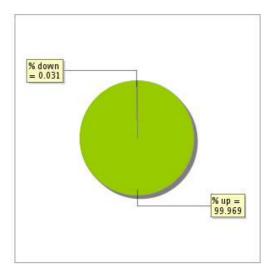
14.1 Descriptive summary

protocol	НТТР
URL or host	http://www.mediadis.com
frequency	1 min.
active	yes

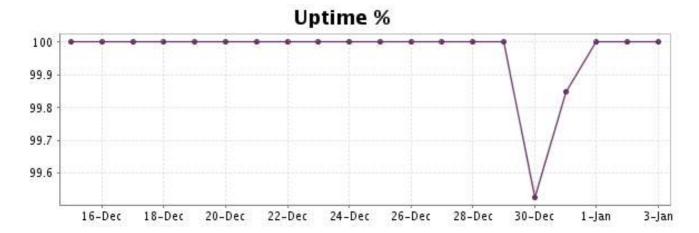
This information comes from the application parameters you defined in the I.V. manager, you can always modify it (login > applications > edit)

14.2 Performance report

% up	99.969%
% down	0.031%
time on error	9 minutes
time on success	19 days 23 hours 51 minutes
average response time	0.533 second
lowest response time	0.227 second
highest response time	26.763 seconds
number of checks	28794
number of successes	28785
number of errors	9

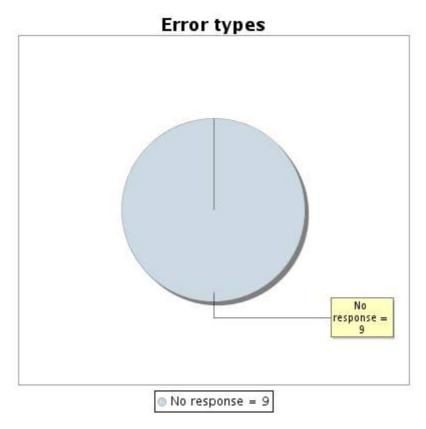


14.3 Availability report

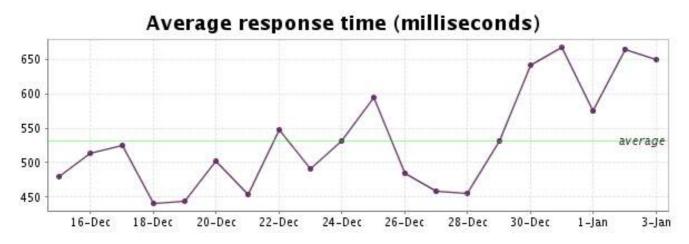


This graph summarizes the error repartition found during the period.

For all error type, a description can be found in the I.V. manager at the following url: http://www.internetVista.com/errors-types.htm



14.5 Response time report





15. ecommerce-Neckermann


15.1 Descriptive summary

protocol	НТТР
URL or host	http://www.neckermann.com
frequency	1 min.
active	yes


This information comes from the application parameters you defined in the I.V. manager, you can always modify it (login > applications > edit)

15.2 Performance report

% up	100%
% down	0%
time on error	0 second
time on success	20 days
average response time	0.935 second
lowest response time	0.065 second
highest response time	7.715 seconds
number of checks	28792
number of successes	28792
number of errors	0

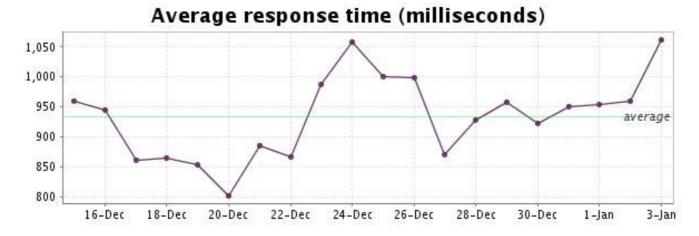


15.3 Availability report



There were no errors during the period. This type of graph is therefore not available.

15.5 Response time report





16. ecommerce-NetPrint

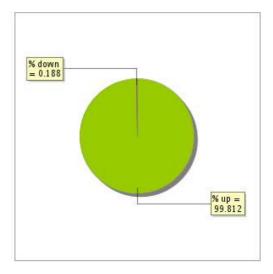
16.1 Descriptive summary

protocol	НТТР
URL or host	http://www.netprint.com
frequency	1 min.
active	yes

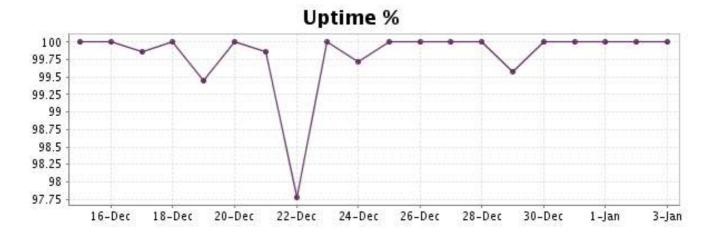
This information comes from the application parameters you defined in the I.V. manager, you can always modify it (login > applications > edit)

16.2 Performance report

% up	99.812%
% down	0.188%
time on error	54 minutes
time on success	19 days 23 hours 6 minutes
average response time	0.306 second
lowest response time	0.030 second
highest response time	29.047 seconds
number of checks	28779
number of successes	28725
number of errors	54

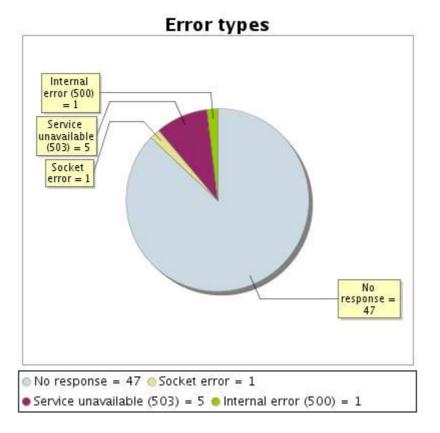


16.3 Availability report

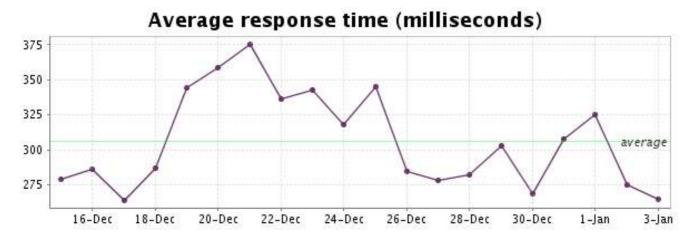


This graph summarizes the error repartition found during the period.

For all error type, a description can be found in the I.V. manager at the following url: http://www.internetVista.com/errors-types.htm



16.5 Response time report





17. ecommerce-PhotoHall

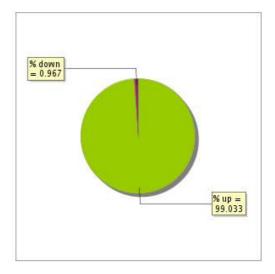
17.1 Descriptive summary

protocol	НТТР
URL or host	http://www.photohall.be
frequency	1 min.
active	yes

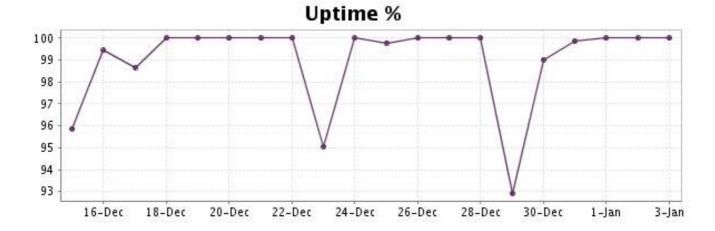
This information comes from the application parameters you defined in the I.V. manager, you can always modify it (login > applications > edit)

17.2 Performance report

% up	99.033%
% down	0.967%
time on error	4 hours 38 minutes 37 seconds
time on success	19 days 19 hours 21 minutes 23 seconds
average response time	0.474 second
lowest response time	0.044 second
highest response time	33.338 seconds
number of checks	28739
number of successes	28468
number of errors	271

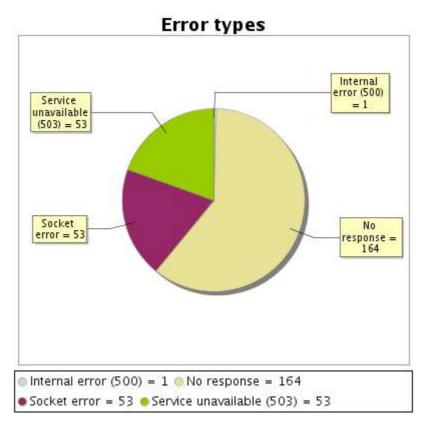


17.3 Availability report

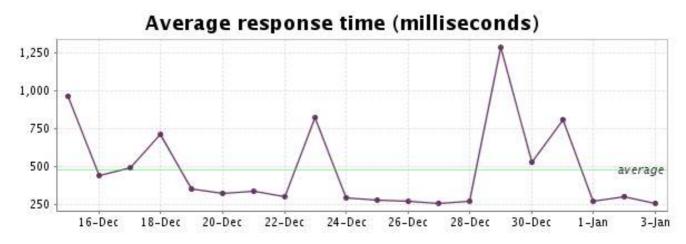


This graph summarizes the error repartition found during the period.

For all error type, a description can be found in the I.V. manager at the following url: http://www.internetVista.com/errors-types.htm



17.5 Response time report





18. ecommerce-Proxis

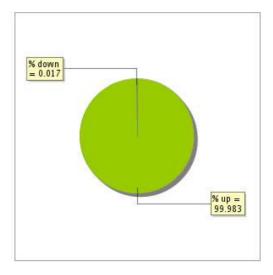
18.1 Descriptive summary

protocol	НТТР
URL or host	http://www.proxis.be
frequency	1 min.
active	yes

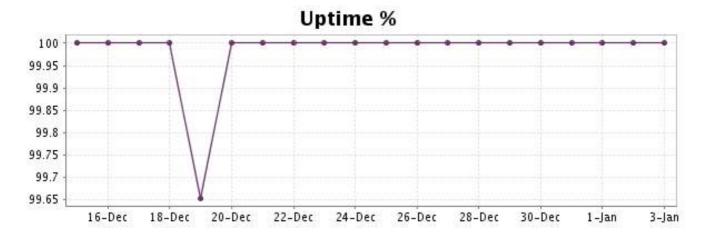
This information comes from the application parameters you defined in the I.V. manager, you can always modify it (login > applications > edit)

18.2 Performance report

% up	99.983%
% down	0.017%
time on error	5 minutes
time on success	19 days 23 hours 55 minutes
average response time	0.183 second
lowest response time	0.017 second
highest response time	50.759 seconds
number of checks	28784
number of successes	28780
number of errors	4

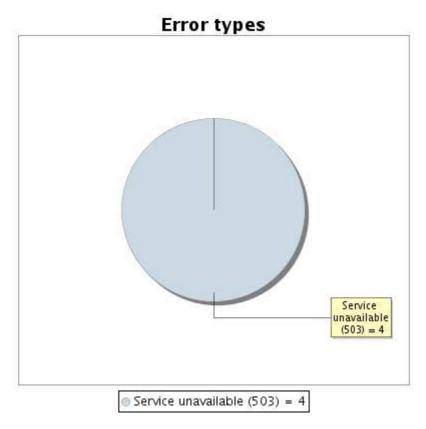


18.3 Availability report

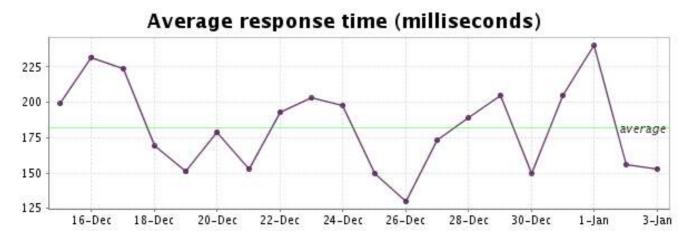


This graph summarizes the error repartition found during the period.

For all error type, a description can be found in the I.V. manager at the following url: http://www.internetVista.com/errors-types.htm



18.5 Response time report





19. ecommerce-Sherpa

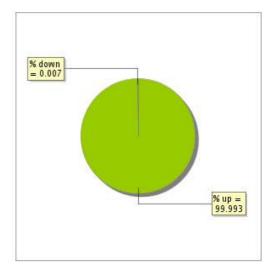
19.1 Descriptive summary

protocol	НТТР
URL or host	http://www.sherpa.be
frequency	1 min.
active	yes

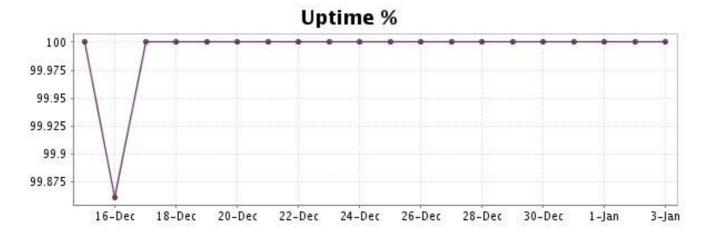
This information comes from the application parameters you defined in the I.V. manager, you can always modify it (login > applications > edit)

19.2 Performance report

% up	99.993%
% down	0.007%
time on error	2 minutes
time on success	19 days 23 hours 58 minutes
average response time	0.303 second
lowest response time	0.023 second
highest response time	10.708 seconds
number of checks	28789
number of successes	28787
number of errors	2

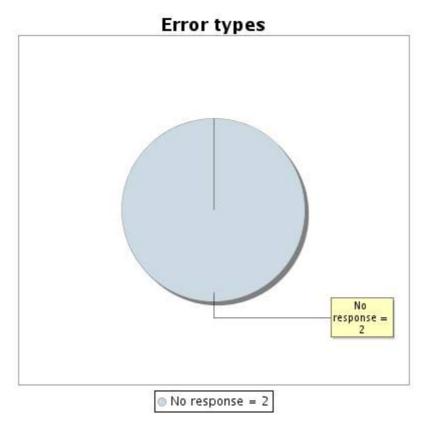


19.3 Availability report

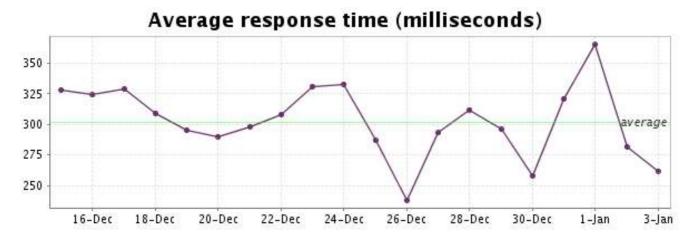


This graph summarizes the error repartition found during the period.

For all error type, a description can be found in the I.V. manager at the following url: http://www.internetVista.com/errors-types.htm



19.5 Response time report





20. ecommerce-unigro

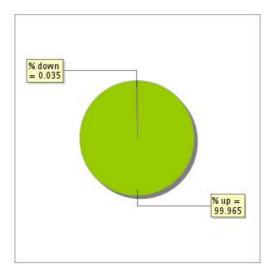
20.1 Descriptive summary

protocol	НТТР
URL or host	http://www.unigro.be
frequency	1 min.
active	yes

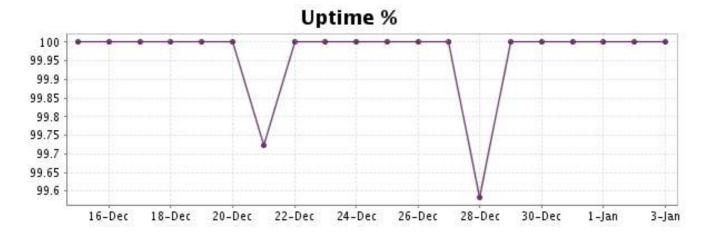
This information comes from the application parameters you defined in the I.V. manager, you can always modify it (login > applications > edit)

20.2 Performance report

% up	99.965%
% down	0.035%
time on error	10 minutes
time on success	19 days 23 hours 50 minutes
average response time	0.727 second
lowest response time	0.100 second
highest response time	24.382 seconds
number of checks	28775
number of successes	28765
number of errors	10

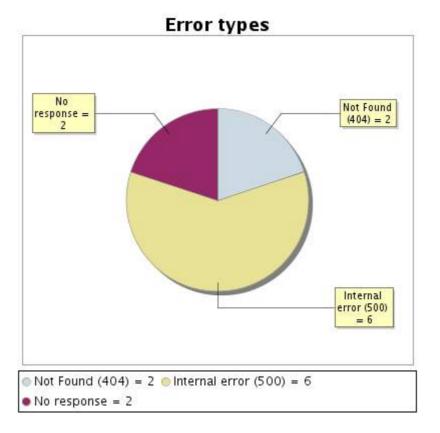


20.3 Availability report

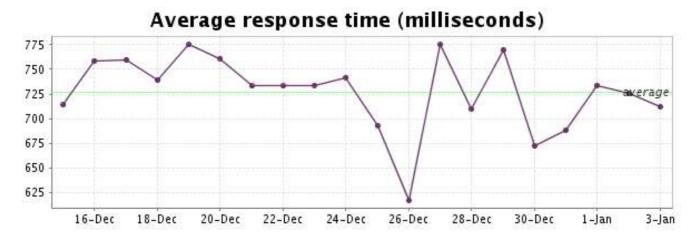


This graph summarizes the error repartition found during the period.

For all error type, a description can be found in the I.V. manager at the following url: http://www.internetVista.com/errors-types.htm



20.5 Response time report





21. ecommerce-Unikadoo

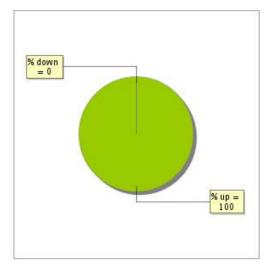
21.1 Descriptive summary

protocol	НТТР
URL or host	http://www.unikadoo.com
frequency	1 min.
active	yes


This information comes from the application parameters you defined in the I.V. manager, you can always modify it (login > applications > edit)

21.2 Performance report

% up	100%
% down	0%
time on error	0 second
time on success	20 days
average response time	0.341 second
lowest response time	0.039 second
highest response time	24.362 seconds
number of checks	28796
number of successes	28796
number of errors	0

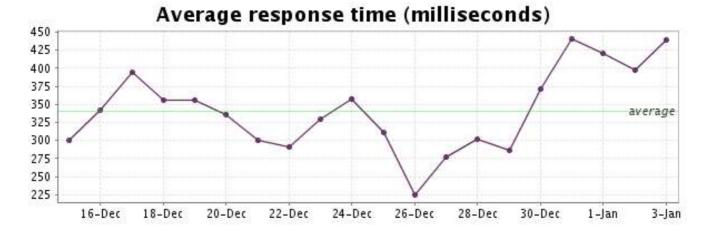


21.3 Availability report



There were no errors during the period. This type of graph is therefore not available.

21.5 Response time report





22. ecommerce-Vandenborre

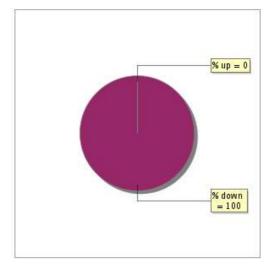
22.1 Descriptive summary

protocol	НТТР
URL or host	http://www.vandenborre.be/web/app/web.vdb?Call=START/
frequency	1 min.
active	yes

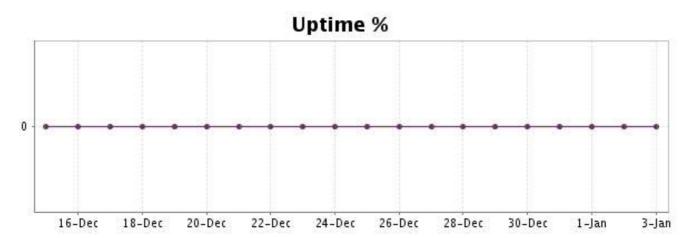
This information comes from the application parameters you defined in the I.V. manager, you can always modify it (login > applications > edit)

22.2 Performance report

% up	0%
% down	100%
time on error	20 days
time on success	0 second
average response time	-
lowest response time	-
highest response time	-
number of checks	28799
number of successes	0
number of errors	28799

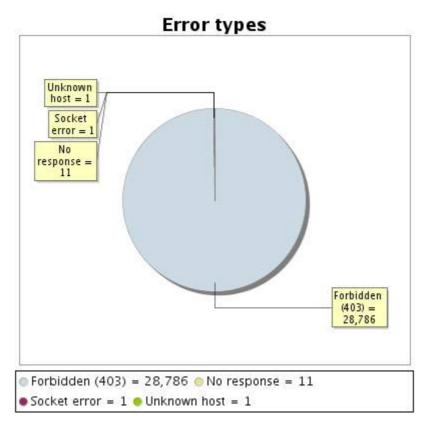


22.3 Availability report



This graph summarizes the error repartition found during the period.

For all error type, a description can be found in the I.V. manager at the following url: http://www.internetVista.com/errors-types.htm



22.5 Response time report

0.25

0.00





23. ecommerce-Weekend Desk


23.1 Descriptive summary

protocol	НТТР
URL or host	http://www.weekenddesk.be
frequency	1 min.
active	yes


This information comes from the application parameters you defined in the I.V. manager, you can always modify it (login > applications > edit)

23.2 Performance report

% up	100%
% down	0%
time on error	0 second
time on success	20 days
average response time	0.277 second
lowest response time	0.046 second
highest response time	10.912 seconds
number of checks	28801
number of successes	28801
number of errors	0



23.3 Availability report



There were no errors during the period. This type of graph is therefore not available.

23.5 Response time report

