

12/01/2010 - 01/20/2011

This report presents for each application a summary report for the period from 12/01/2010 00:00:00 to 01/20/2011 00:00:00. This report includes, for each application a descriptive summary, a performance report, an availability report, an error type report and a response time report.

application	(% up	time on error	page
ecommerce-3 Suisses	99.969%	17m 1s	2
ecommerce-Azur	99.721%	2h 35m	4
ecommerce-Bivolino	99.989%	6m	6
ecommerce-Bongo	99.511%	4h 32m 6s	8
ecommerce-ConsoleShop	99.989%	6m	10
ecommerce-Delhaize Wine World	100%	0 s	12
ecommerce-Ebay	99.984%	9m	14
ecommerce-Fnac	99.915%	47m	16
ecommerce-Free Recod Shop	99.459%	5h 1m	18
ecommerce-Gift.be	99.941%	33m	20
ecommerce-hcw	100%	0 s	22
ecommerce-la redoute	99.971%	16m	24
ecommerce-Mac Line	99.7%	2h 47m	26
ecommerce-Mediadis	99.459%	5h 1m	28
ecommerce-Neckermann	99.996%	2m	30
ecommerce-NetPrint	100%	0 s	32
ecommerce-PhotoHall	99.705%	2h 44m	34
ecommerce-Proxis	99.71%	2h 41m 10s	36
ecommerce-Sherpa	99.446%	5h 8m	38
ecommerce-unigro	99.901%	55m 2s	40
ecommerce-Unikadoo	99.669%	3h 4m 7s	42
ecommerce-Vandenborre	-	-	44
ecommerce-Weekend Desk	99.703%	2h 45m	45



1. ecommerce-3 Suisses

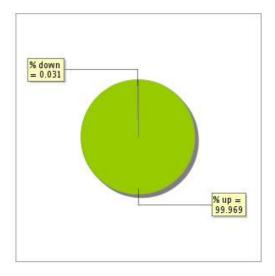
1.1 Descriptive summary

protocol	НТТР
URL or host	http://www.3suisses.be/fr/
frequency	1 min.
active	yes

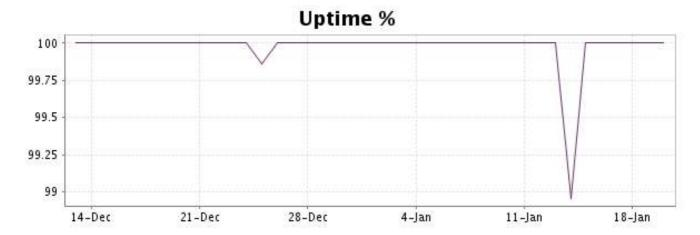
This information comes from the application parameters you defined in the I.V. manager, you can always modify it (login > applications > edit)

1.2 Performance report

% up	99.969%
% down	0.031%
time on error	17 minutes 1 second
time on success	38 days 14 hours 40 minutes
average response time	0.199 second
lowest response time	0.024 second
highest response time	21.798 seconds
number of checks	55579
number of successes	55562
number of errors	17

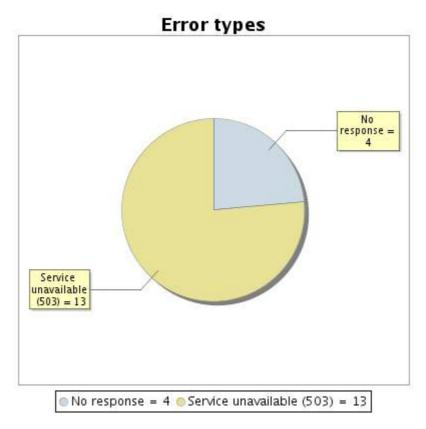


1.3 Availability report

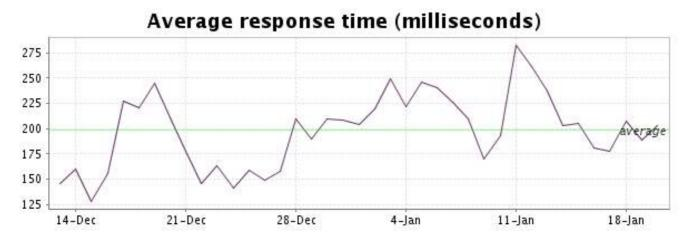


This graph summarizes the error repartition found during the period.

For all error type, a description can be found in the I.V. manager at the following url: http://www.internetvista.com/en/result-list-internet-monitoring.htm



1.5 Response time report





2. ecommerce-Azur

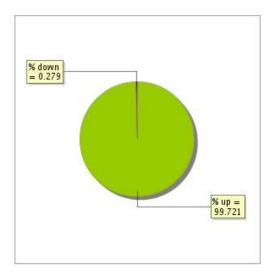
2.1 Descriptive summary

protocol	НТТР
URL or host	http://www.azur.be
frequency	1 min.
active	yes

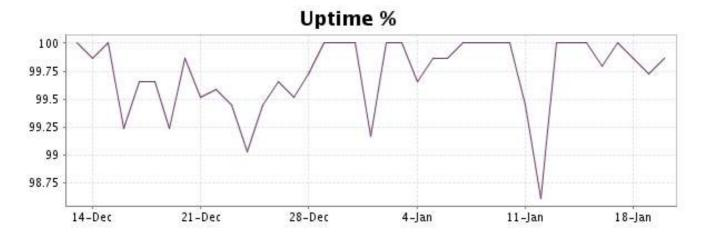
This information comes from the application parameters you defined in the I.V. manager, you can always modify it (login > applications > edit)

2.2 Performance report

% up	99.721%
% down	0.279%
time on error	2 hours 35 minutes
time on success	38 days 12 hours 22 minutes 1 second
average response time	0.963 second
lowest response time	0.320 second
highest response time	28.244 seconds
number of checks	55561
number of successes	55408
number of errors	153

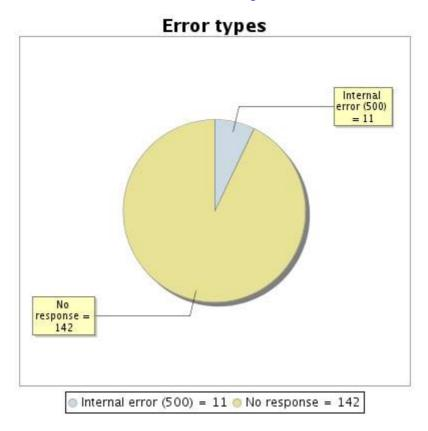


2.3 Availability report

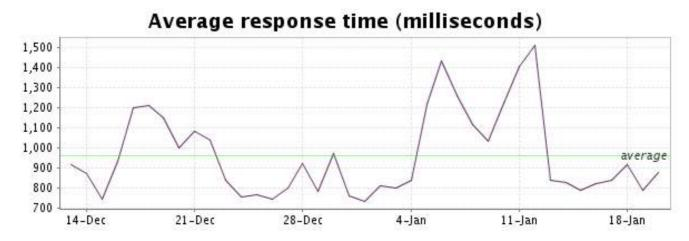


This graph summarizes the error repartition found during the period.

For all error type, a description can be found in the I.V. manager at the following url: http://www.internetvista.com/en/result-list-internet-monitoring.htm



2.5 Response time report





3. ecommerce-Bivolino

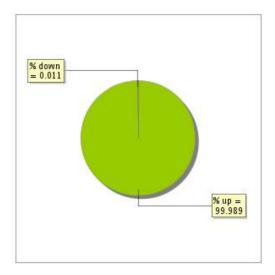
3.1 Descriptive summary

protocol	НТТР
URL or host	http://www.bivolino.com
frequency	1 min.
active	yes

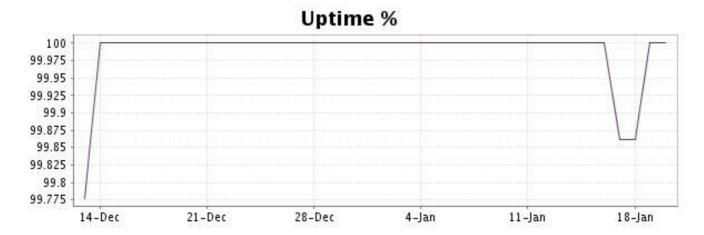
This information comes from the application parameters you defined in the I.V. manager, you can always modify it (login > applications > edit)

3.2 Performance report

99.989%
0.011%
6 minutes
38 days 14 hours 49 minutes 52 seconds
0.199 second
0.006 second
23.010 seconds
55588
55582
6

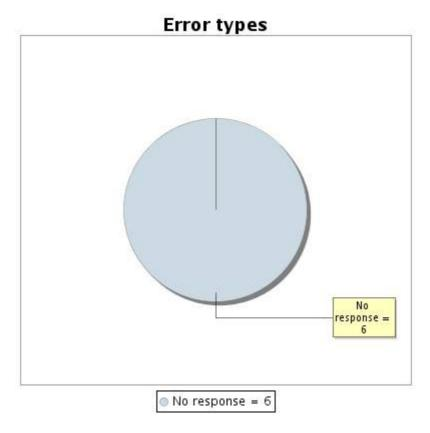


3.3 Availability report

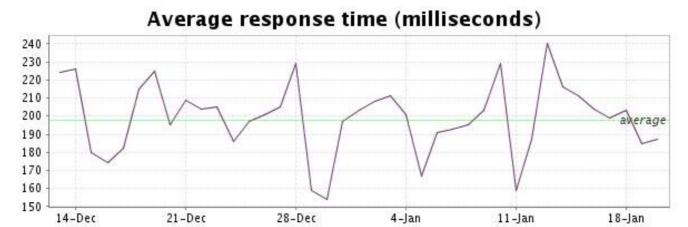


This graph summarizes the error repartition found during the period.

For all error type, a description can be found in the I.V. manager at the following url: http://www.internetvista.com/en/result-list-internet-monitoring.htm



3.5 Response time report





4. ecommerce-Bongo

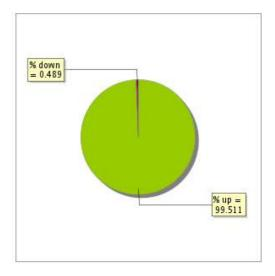
4.1 Descriptive summary

protocol	НТТР
URL or host	http://www.bongo.be
frequency	1 min.
active	yes

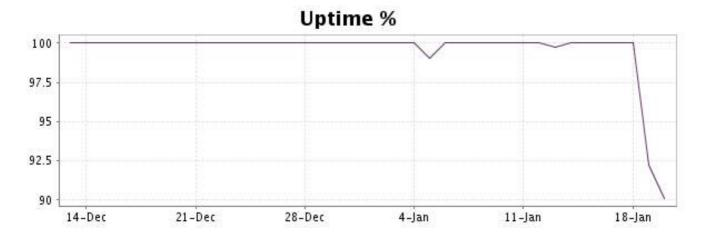
This information comes from the application parameters you defined in the I.V. manager, you can always modify it (login > applications > edit)

4.2 Performance report

% up	99.511%
% down	0.489%
time on error	4 hours 32 minutes 6 seconds
time on success	38 days 10 hours 24 minutes 55 seconds
average response time	0.626 second
lowest response time	0.177 second
highest response time	34.336 seconds
number of checks	55534
number of successes	55262
number of errors	272

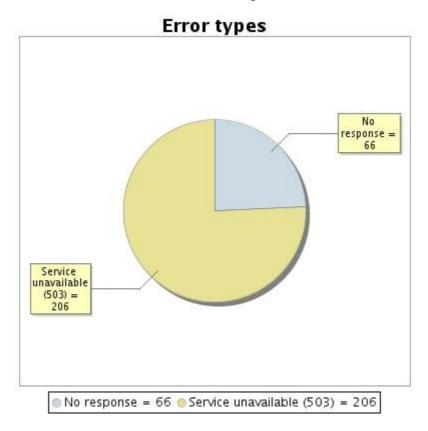


4.3 Availability report

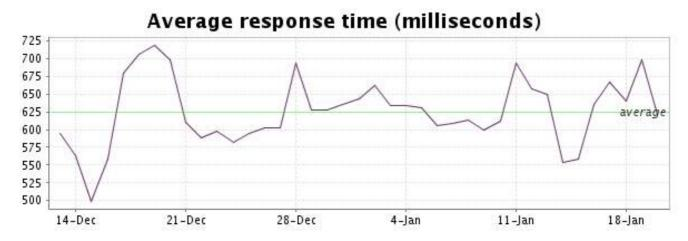


This graph summarizes the error repartition found during the period.

For all error type, a description can be found in the I.V. manager at the following url: http://www.internetvista.com/en/result-list-internet-monitoring.htm



4.5 Response time report





5. ecommerce-ConsoleShop

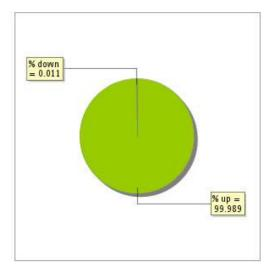
5.1 Descriptive summary

protocol	НТТР
URL or host	http://www.consoleshop.be
frequency	1 min.
active	yes

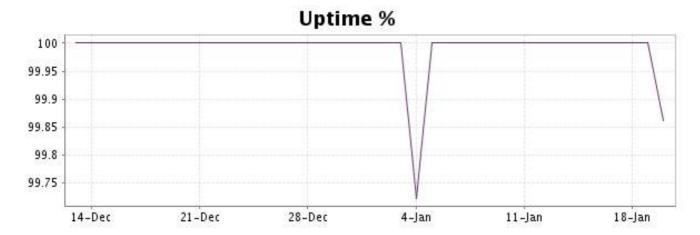
This information comes from the application parameters you defined in the I.V. manager, you can always modify it (login > applications > edit)

5.2 Performance report

99.989%
0.011%
6 minutes
38 days 14 hours 50 minutes 52 seconds
0.554 second
0.019 second
48.374 seconds
55570
55565
5

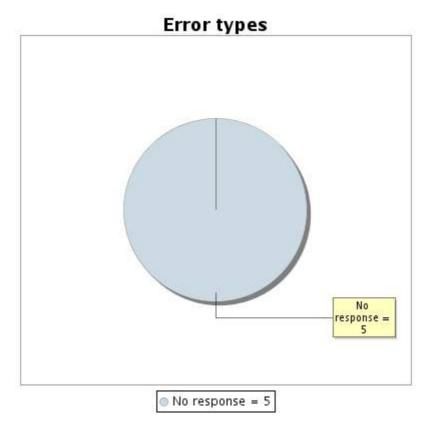


5.3 Availability report

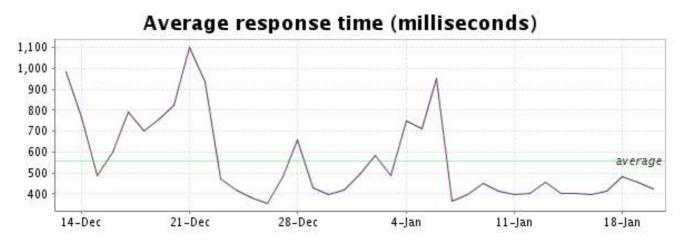


This graph summarizes the error repartition found during the period.

For all error type, a description can be found in the I.V. manager at the following url: http://www.internetvista.com/en/result-list-internet-monitoring.htm



5.5 Response time report





6. ecommerce-Delhaize Wine World

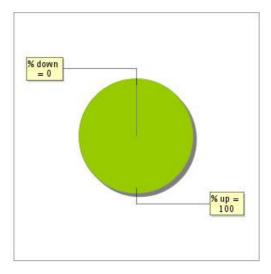
6.1 Descriptive summary

protocol	НТТР
URL or host	http://www.delhaizewineworld.com/
frequency	1 min.
active	yes

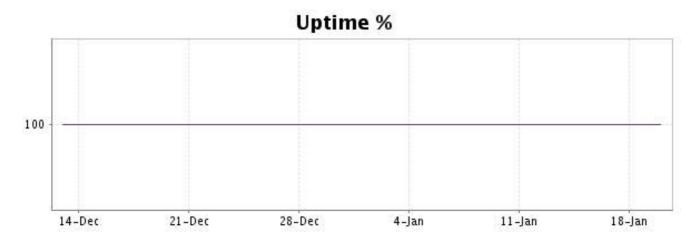
This information comes from the application parameters you defined in the I.V. manager, you can always modify it (login > applications > edit)

6.2 Performance report

% up	100%
% down	0%
time on error	0 second
time on success	38 days 14 hours 56 minutes 55 seconds
average response time	0.179 second
lowest response time	0.013 second
highest response time	22.531 seconds
number of checks	55589
number of successes	55589
number of errors	0

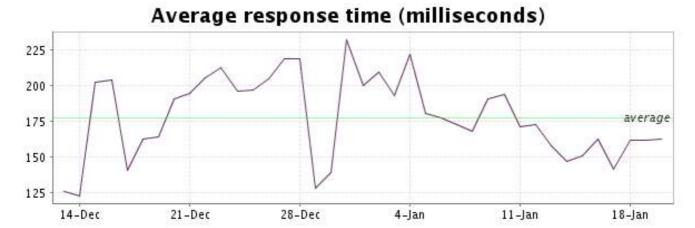


6.3 Availability report



There were no errors during the period. This type of graph is therefore not available.

6.5 Response time report





7. ecommerce-Ebay

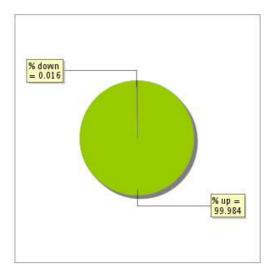
7.1 Descriptive summary

protocol	НТТР
URL or host	http://www.ebay.be
frequency	1 min.
active	yes

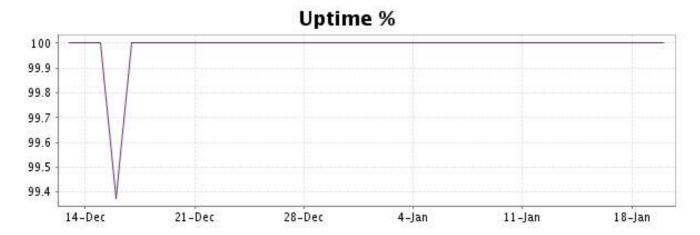
This information comes from the application parameters you defined in the I.V. manager, you can always modify it (login > applications > edit)

7.2 Performance report

99.984%
0.016%
9 minutes
38 days 14 hours 47 minutes 58 seconds
0.654 second
0.141 second
21.894 seconds
55578
55572
6

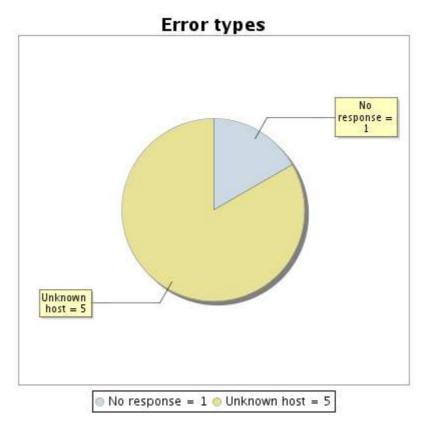


7.3 Availability report

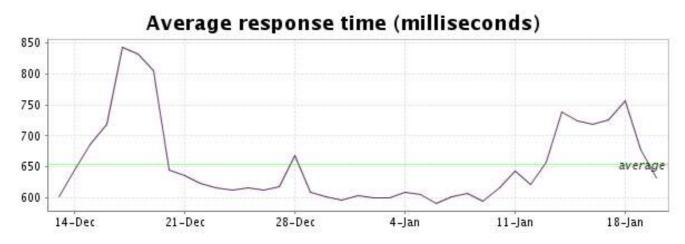


This graph summarizes the error repartition found during the period.

For all error type, a description can be found in the I.V. manager at the following url: http://www.internetvista.com/en/result-list-internet-monitoring.htm



7.5 Response time report





8. ecommerce-Fnac

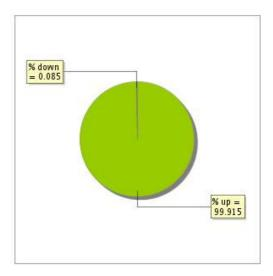
8.1 Descriptive summary

protocol	НТТР
URL or host	http://www.fnac.be
frequency	1 min.
active	yes

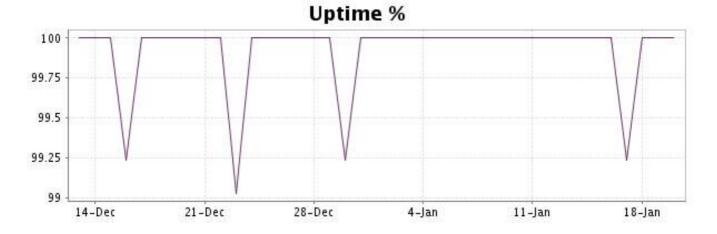
This information comes from the application parameters you defined in the I.V. manager, you can always modify it (login > applications > edit)

8.2 Performance report

% up	99.915%
% down	0.085%
time on error	47 minutes
time on success	38 days 14 hours 9 minutes 58 seconds
average response time	0.320 second
lowest response time	0.094 second
highest response time	23.117 seconds
number of checks	55562
number of successes	55515
number of errors	47

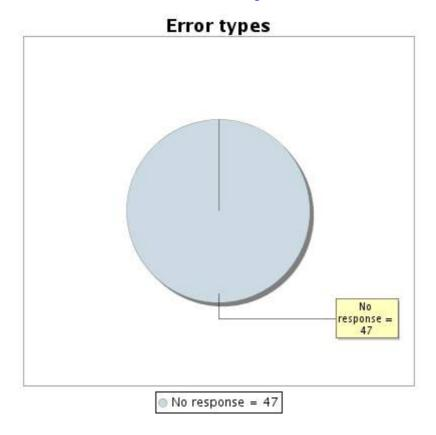


8.3 Availability report

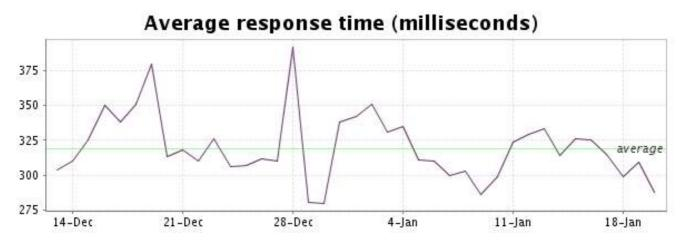


This graph summarizes the error repartition found during the period.

For all error type, a description can be found in the I.V. manager at the following url: http://www.internetvista.com/en/result-list-internet-monitoring.htm



8.5 Response time report





9. ecommerce-Free Recod Shop

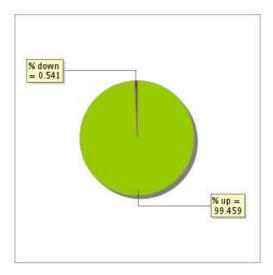
9.1 Descriptive summary

protocol	НТТР
URL or host	http://www.freerecordshop.be
frequency	1 min.
active	yes

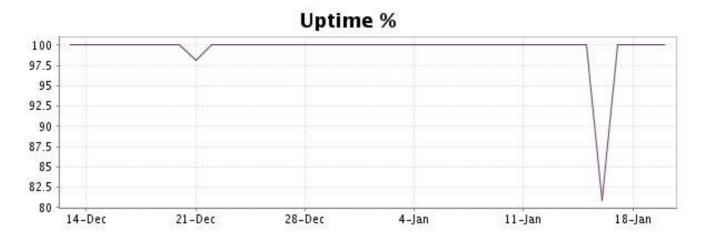
This information comes from the application parameters you defined in the I.V. manager, you can always modify it (login > applications > edit)

9.2 Performance report

% up	99.459%
% down	0.541%
time on error	5 hours 1 minute
time on success	38 days 9 hours 56 minutes 1 second
average response time	0.202 second
lowest response time	0.017 second
highest response time	21.116 seconds
number of checks	55581
number of successes	55280
number of errors	301

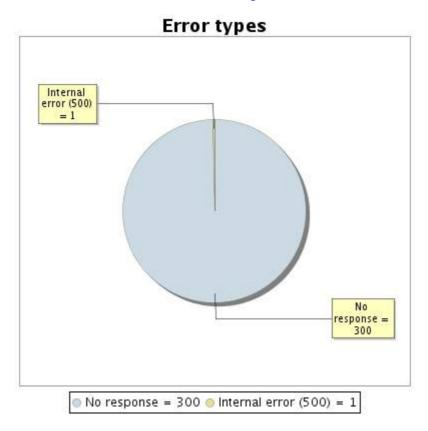


9.3 Availability report

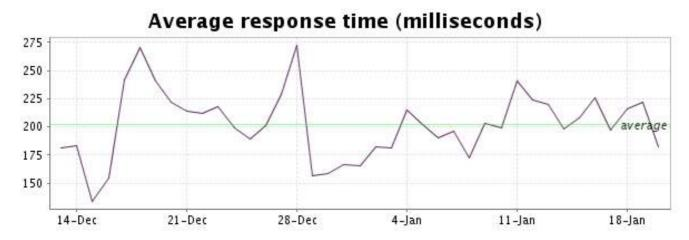


This graph summarizes the error repartition found during the period.

For all error type, a description can be found in the I.V. manager at the following url: http://www.internetvista.com/en/result-list-internet-monitoring.htm



9.5 Response time report





10. ecommerce-Gift.be

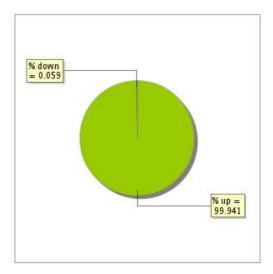
10.1 Descriptive summary

protocol	НТТР
URL or host	http://www.gift.be
frequency	1 min.
active	yes

This information comes from the application parameters you defined in the I.V. manager, you can always modify it (login > applications > edit)

10.2 Performance report

99.941%
0.059%
33 minutes
38 days 14 hours 24 minutes 1 second
0.348 second
0.020 second
35.210 seconds
55551
55518
33

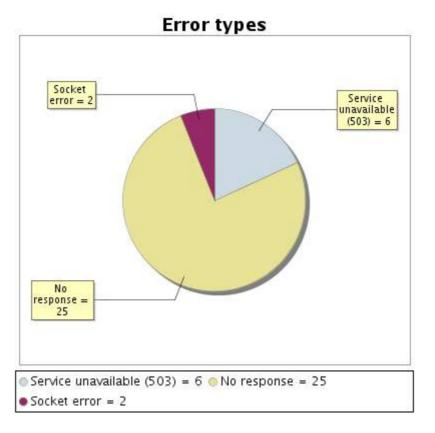


10.3 Availability report

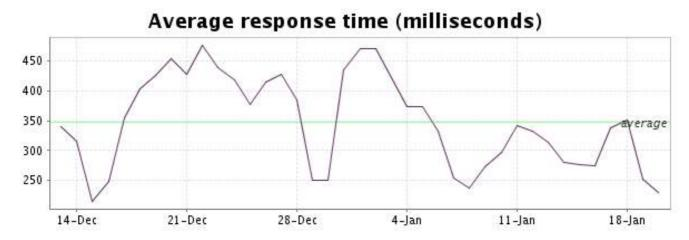


This graph summarizes the error repartition found during the period.

For all error type, a description can be found in the I.V. manager at the following url: http://www.internetvista.com/en/result-list-internet-monitoring.htm



10.5 Response time report





11. ecommerce-hcw

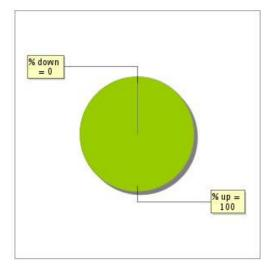
11.1 Descriptive summary

protocol	НТТР
URL or host	http://www.hcw.be
frequency	1 min.
active	yes

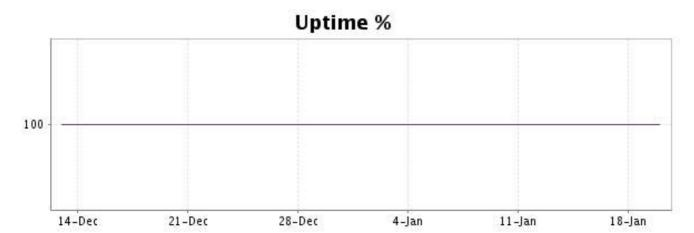
This information comes from the application parameters you defined in the I.V. manager, you can always modify it (login > applications > edit)

11.2 Performance report

% up	100%
% down	0%
time on error	0 second
time on success	38 days 14 hours 56 minutes 56 seconds
average response time	0.300 second
lowest response time	0.042 second
highest response time	43.048 seconds
number of checks	55588
number of successes	55588
number of errors	0

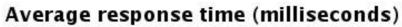


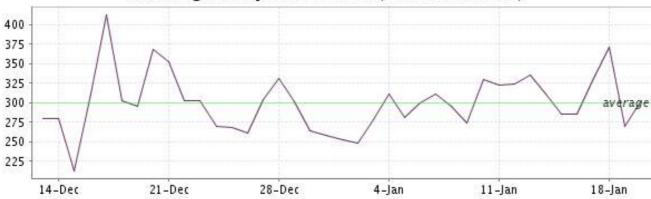
11.3 Availability report



There were no errors during the period. This type of graph is therefore not available.

11.5 Response time report







12. ecommerce-la redoute

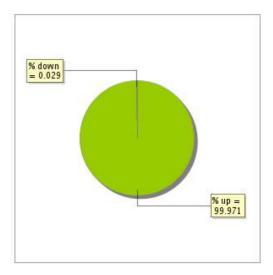
12.1 Descriptive summary

protocol	НТТР
URL or host	http://www.laredoute.be
frequency	1 min.
active	yes

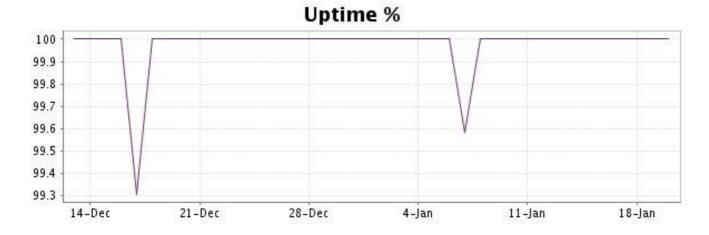
This information comes from the application parameters you defined in the I.V. manager, you can always modify it (login > applications > edit)

12.2 Performance report

% up	99.971%
% down	0.029%
time on error	16 minutes
time on success	38 days 14 hours 40 minutes 52 seconds
average response time	0.403 second
lowest response time	0.022 second
highest response time	59.411 seconds
number of checks	55555
number of successes	55539
number of errors	16

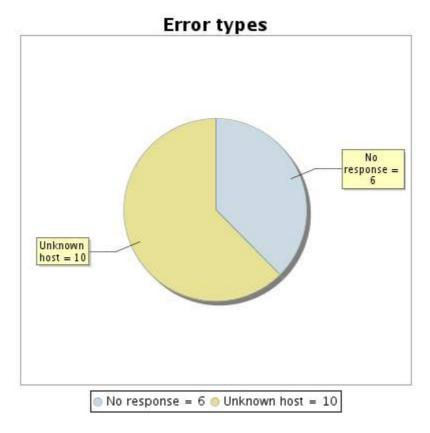


12.3 Availability report

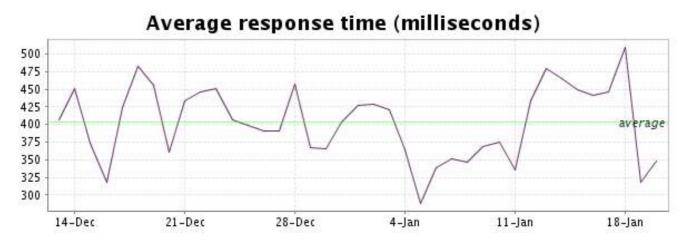


This graph summarizes the error repartition found during the period.

For all error type, a description can be found in the I.V. manager at the following url: http://www.internetvista.com/en/result-list-internet-monitoring.htm



12.5 Response time report





13. ecommerce-Mac Line

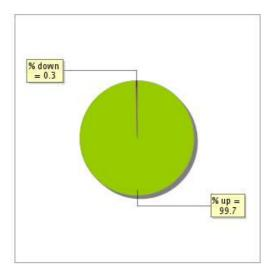
13.1 Descriptive summary

protocol	НТТР
URL or host	http://www.macline.be
frequency	1 min.
active	yes

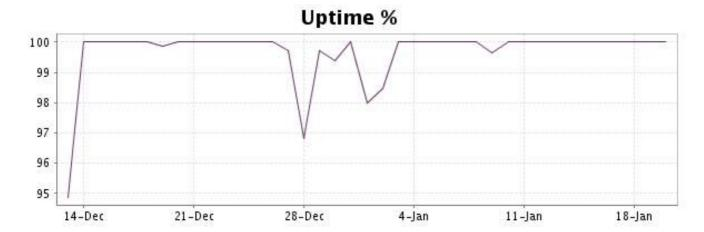
This information comes from the application parameters you defined in the I.V. manager, you can always modify it (login > applications > edit)

13.2 Performance report

% up	99.7%
% down	0.3%
time on error	2 hours 47 minutes
time on success	38 days 12 hours 9 minutes 58 seconds
average response time	1.934 second
lowest response time	1.213 second
highest response time	29.599 seconds
number of checks	55572
number of successes	55406
number of errors	166

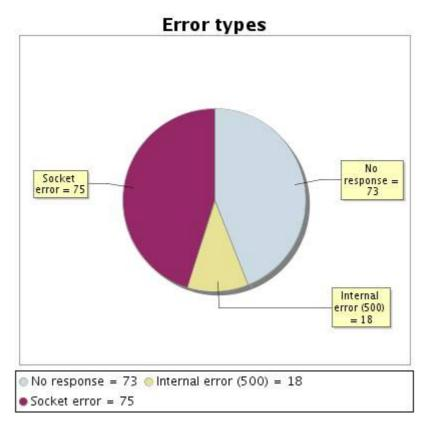


13.3 Availability report

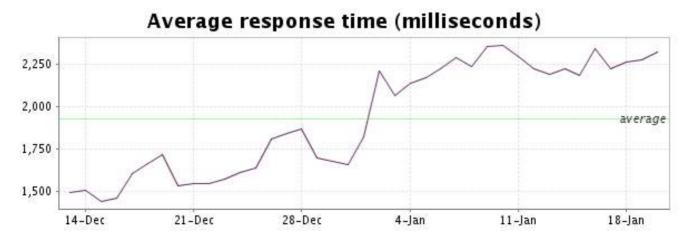


This graph summarizes the error repartition found during the period.

For all error type, a description can be found in the I.V. manager at the following url: http://www.internetvista.com/en/result-list-internet-monitoring.htm



13.5 Response time report





14. ecommerce-Mediadis

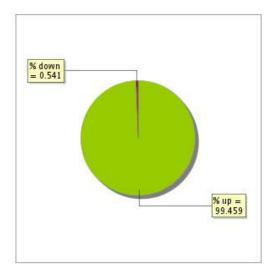
14.1 Descriptive summary

protocol	НТТР
URL or host	http://www.mediadis.com
frequency	1 min.
active	yes


This information comes from the application parameters you defined in the I.V. manager, you can always modify it (login > applications > edit)

14.2 Performance report

% up	99.459%
% down	0.541%
time on error	5 hours 1 minute
time on success	38 days 9 hours 55 minutes 58 seconds
average response time	0.406 second
lowest response time	0.051 second
highest response time	26.437 seconds
number of checks	55591
number of successes	55290
number of errors	301

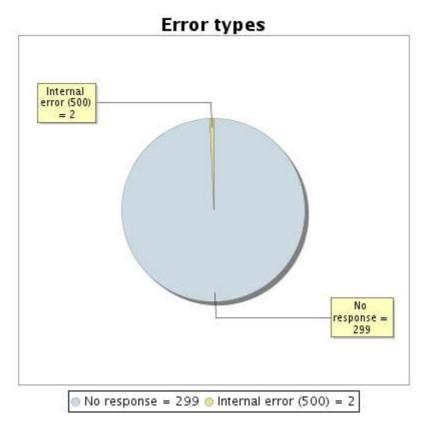


14.3 Availability report

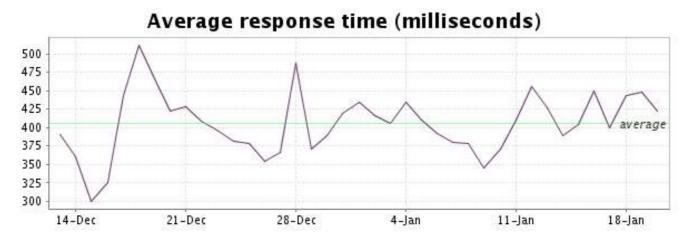


This graph summarizes the error repartition found during the period.

For all error type, a description can be found in the I.V. manager at the following url: http://www.internetvista.com/en/result-list-internet-monitoring.htm



14.5 Response time report





15. ecommerce-Neckermann

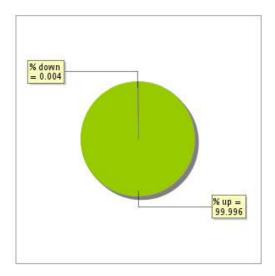
15.1 Descriptive summary

protocol	НТТР
URL or host	http://www.neckermann.com
frequency	1 min.
active	yes

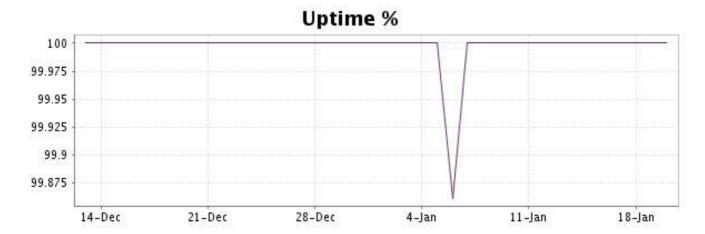
This information comes from the application parameters you defined in the I.V. manager, you can always modify it (login > applications > edit)

15.2 Performance report

99.996%
0.004%
2 minutes
38 days 14 hours 54 minutes 58 seconds
0.522 second
0.052 second
27.630 seconds
55577
55575
2

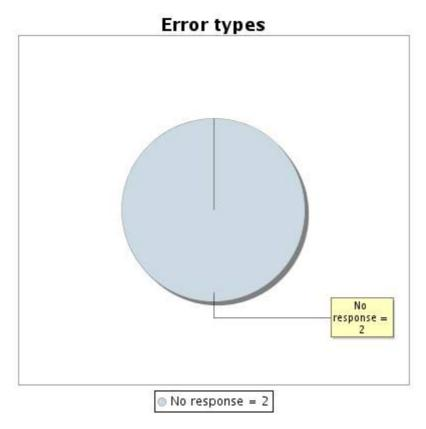


15.3 Availability report

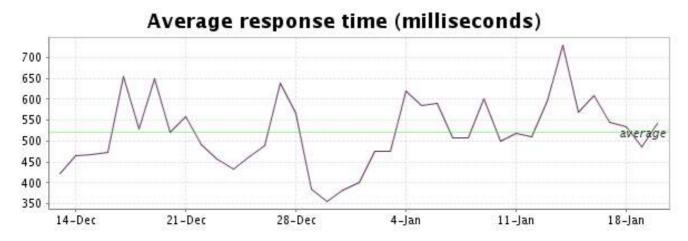


This graph summarizes the error repartition found during the period.

For all error type, a description can be found in the I.V. manager at the following url: http://www.internetvista.com/en/result-list-internet-monitoring.htm



15.5 Response time report





16. ecommerce-NetPrint


16.1 Descriptive summary

protocol	НТТР
URL or host	http://www.netprint.com
frequency	1 min.
active	ves

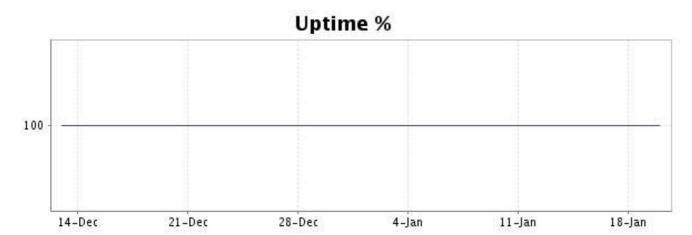
This information comes from the application parameters you defined in the I.V. manager, you can always modify it (login > applications > edit)

16.2 Performance report

% up	100%
% down	0%
time on error	0 second
time on success	38 days 14 hours 56 minutes 56 seconds
average response time	0.176 second
lowest response time	0.014 second
highest response time	29.204 seconds
number of checks	55601
number of successes	55601
number of errors	0

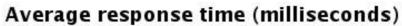


16.3 Availability report



There were no errors during the period. This type of graph is therefore not available.

16.5 Response time report







17. ecommerce-PhotoHall

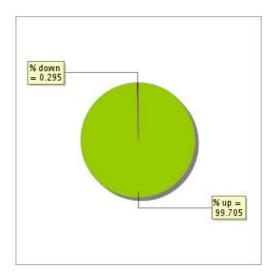
17.1 Descriptive summary

protocol	НТТР
URL or host	http://www.photohall.be
frequency	1 min.
active	yes

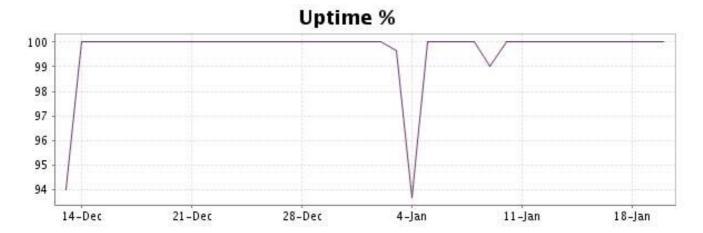
This information comes from the application parameters you defined in the I.V. manager, you can always modify it (login > applications > edit)

17.2 Performance report

% up	99.705%
% down	0.295%
time on error	2 hours 44 minutes
time on success	38 days 12 hours 12 minutes 56 seconds
average response time	0.466 second
lowest response time	0.026 second
highest response time	21.536 seconds
number of checks	55584
number of successes	55427
number of errors	157

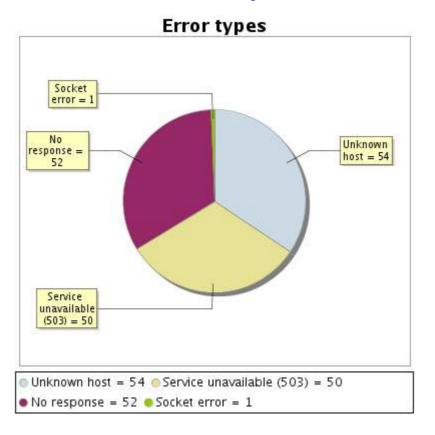


17.3 Availability report

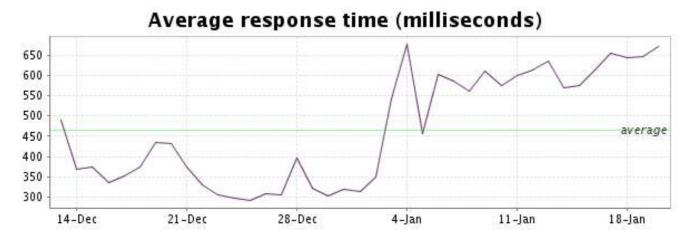


This graph summarizes the error repartition found during the period.

For all error type, a description can be found in the I.V. manager at the following url: http://www.internetvista.com/en/result-list-internet-monitoring.htm



17.5 Response time report





18. ecommerce-Proxis

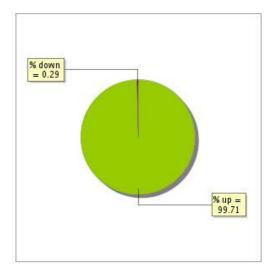
18.1 Descriptive summary

protocol	НТТР
URL or host	http://www.proxis.be
frequency	1 min.
active	yes

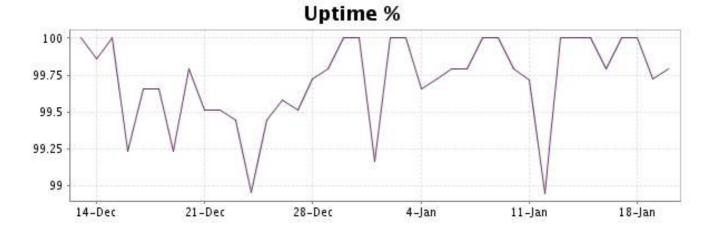
This information comes from the application parameters you defined in the I.V. manager, you can always modify it (login > applications > edit)

18.2 Performance report

% up	99.71%
% down	0.29%
time on error	2 hours 41 minutes 10 seconds
time on success	38 days 12 hours 15 minutes 45 seconds
average response time	0.970 second
lowest response time	0.326 second
highest response time	32.628 seconds
number of checks	55549
number of successes	55389
number of errors	160

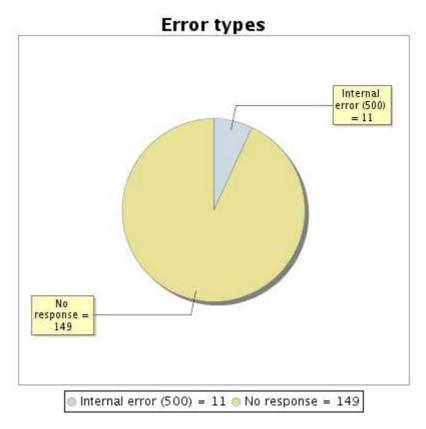


18.3 Availability report

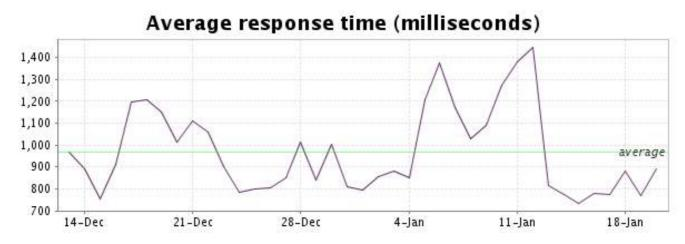


This graph summarizes the error repartition found during the period.

For all error type, a description can be found in the I.V. manager at the following url: http://www.internetvista.com/en/result-list-internet-monitoring.htm



18.5 Response time report





19. ecommerce-Sherpa

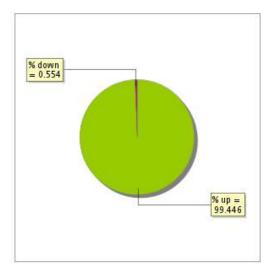
19.1 Descriptive summary

protocol	НТТР
URL or host	http://www.sherpa.be
frequency	1 min.
active	yes

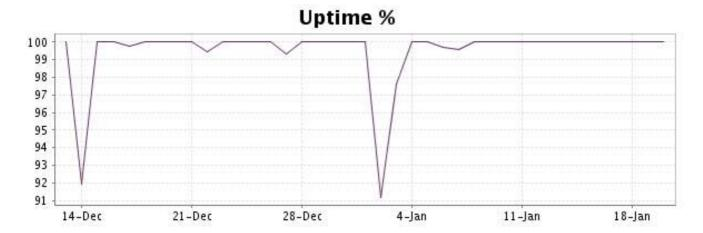
This information comes from the application parameters you defined in the I.V. manager, you can always modify it (login > applications > edit)

19.2 Performance report

% up	99.446%
% down	0.554%
time on error	5 hours 8 minutes
time on success	38 days 9 hours 48 minutes 56 seconds
average response time	1.209 second
lowest response time	0.022 second
highest response time	30.862 seconds
number of checks	55467
number of successes	55197
number of errors	270

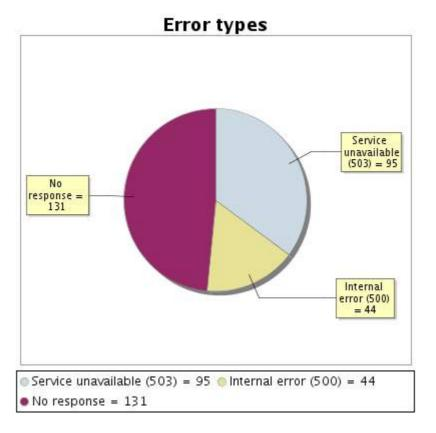


19.3 Availability report

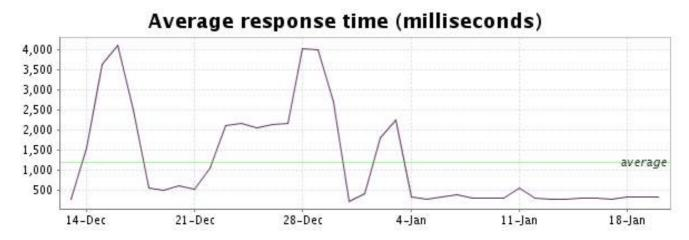


This graph summarizes the error repartition found during the period.

For all error type, a description can be found in the I.V. manager at the following url: http://www.internetvista.com/en/result-list-internet-monitoring.htm



19.5 Response time report





20. ecommerce-unigro

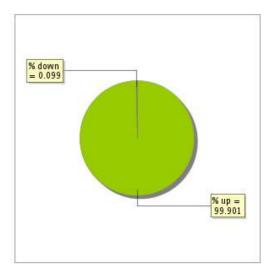
20.1 Descriptive summary

protocol	НТТР
URL or host	http://www.unigro.be
frequency	1 min.
active	yes

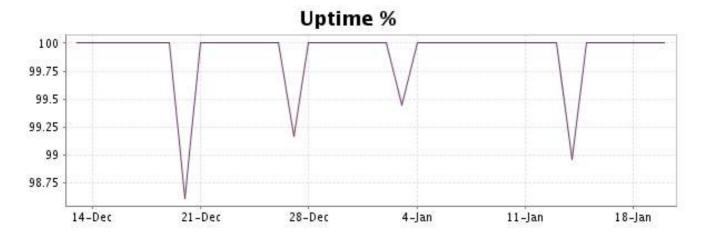
This information comes from the application parameters you defined in the I.V. manager, you can always modify it (login > applications > edit)

20.2 Performance report

% up	99.901%
% down	0.099%
time on error	55 minutes 2 seconds
time on success	38 days 14 hours 1 minute 54 seconds
average response time	0.432 second
lowest response time	0.066 second
highest response time	27.365 seconds
number of checks	55565
number of successes	55515
number of errors	50

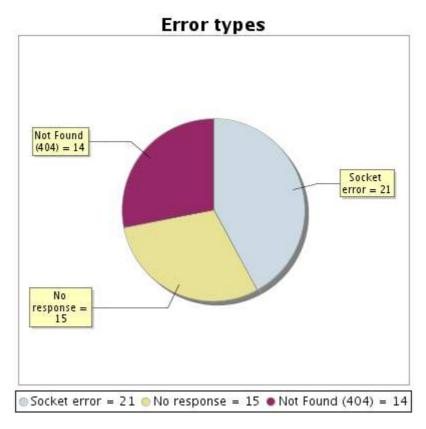


20.3 Availability report

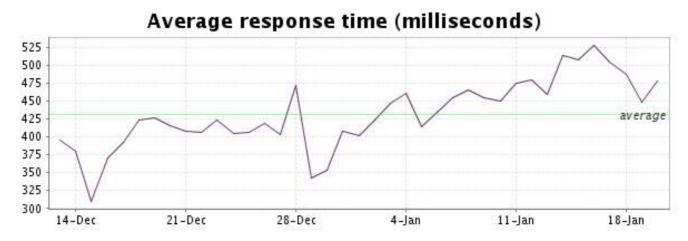


This graph summarizes the error repartition found during the period.

For all error type, a description can be found in the I.V. manager at the following url: http://www.internetvista.com/en/result-list-internet-monitoring.htm



20.5 Response time report





21. ecommerce-Unikadoo

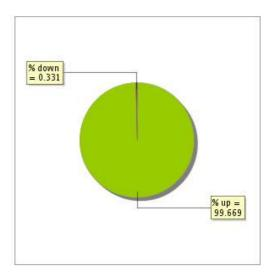
21.1 Descriptive summary

protocol	НТТР
URL or host	http://www.unikadoo.com
frequency	1 min.
active	yes

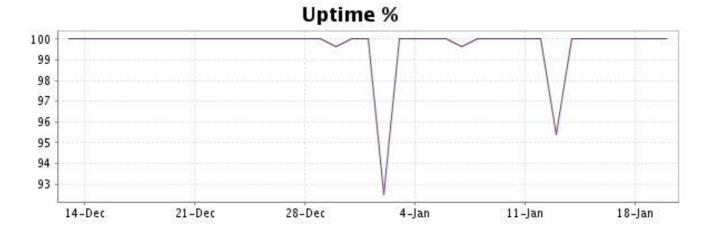
This information comes from the application parameters you defined in the I.V. manager, you can always modify it (login > applications > edit)

21.2 Performance report

% up	99.669%
% down	0.331%
time on error	3 hours 4 minutes 7 seconds
time on success	38 days 11 hours 52 minutes 49 seconds
average response time	0.355 second
lowest response time	0.030 second
highest response time	41.214 seconds
number of checks	55590
number of successes	55406
number of errors	184

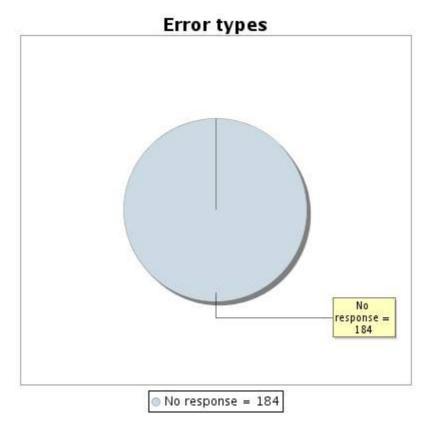


21.3 Availability report

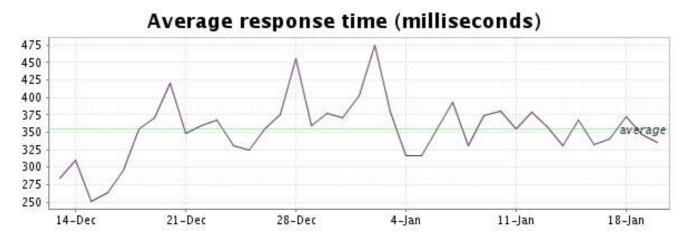


This graph summarizes the error repartition found during the period.

For all error type, a description can be found in the I.V. manager at the following url: http://www.internetvista.com/en/result-list-internet-monitoring.htm



21.5 Response time report





22. ecommerce-Vandenborre

22.1 Descriptive summary

protocol	НТТР
URL or host	http://www.vandenborre.be/web/app/web.vdb?Call=START/
frequency	1 min.
active	no

This information comes from the application parameters you defined in the I.V. manager, you can always modify it (login > applications > edit)

No verification was performed during the period.



23. ecommerce-Weekend Desk

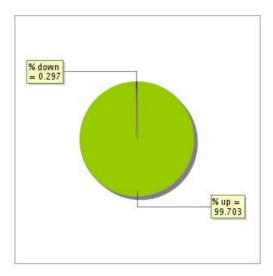
23.1 Descriptive summary

protocol	НТТР
URL or host	http://www.weekenddesk.be
frequency	1 min.
active	yes

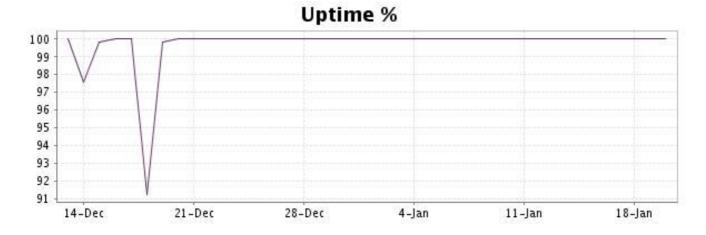
This information comes from the application parameters you defined in the I.V. manager, you can always modify it (login > applications > edit)

23.2 Performance report

% up	99.703%
% down	0.297%
time on error	2 hours 45 minutes
time on success	38 days 12 hours 10 minutes 56 seconds
average response time	0.396 second
lowest response time	0.078 second
highest response time	21.942 seconds
number of checks	54298
number of successes	54133
number of errors	165

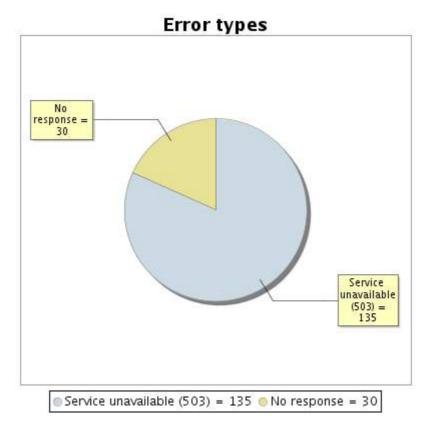


23.3 Availability report



This graph summarizes the error repartition found during the period.

For all error type, a description can be found in the I.V. manager at the following url: http://www.internetvista.com/en/result-list-internet-monitoring.htm



23.5 Response time report

